


MBR60150CT

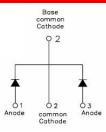
Technical Data Data Sheet N0778, Rev. A



MBR60150CT SCHOTTKY RECTIFIER



Circuit Diagram



Features

- 175 °C T_J operation
- Center tap configuration
- Low forward voltage drop
- High purity, high temperature epoxy encapsulation for enhanced
- mechanical strength and moisture resistance
- High frequency operation
- Guard ring for enhanced ruggedness and long term reliability
- Terminals finish: Tin Lead-free plated
- This is a Pb Free Device
- All SMC parts are traceable to the wafer lot
- Additional testing can be offered upon request

Applications

- Switching power supply
- Converters
- Free-Wheeling diodes
- Reverse battery protection

Maximum Ratings(Tc=25 °C unless otherwise specified)

Characteristics	Symbol	Condition	Max.	Units
Peak Repetitive Reverse Voltage Working Peak Reverse Voltage DC Blocking Voltage	V _{RRM} V _{RWM} V _R	-	150	V
Average Rectified Forward Current	I _{F (AV)}	Tc=147°C, In DC	30(Per Leg) 60(Per Device)	А
Peak One Cycle Non-Repetitive Surge Current(Per Leg)	I _{FSM}	8.3ms, Half Sine pulse	270	A

Electrical Characteristics:

Characteristics	Symbol	Condition	Тур.	Max.	Units
Forward Voltage Drop(Per Leg)*	V _{F1}	@ 30A, Pulse, T」= 25°C	0.90	0.94	V
	V _{F2}	@ 30A, Pulse, T _J = 125°C	0.79	0.84	V
Reverse Current(Per Leg)*	I _{R1}	$@V_R = rated V_R$ T _J = 25°C	0.0005	1.0	mA
	I _{R2}	@V _R = rated V _R T _J = 125°C	0.1	10	mA
Junction Capacitance(Per Leg)	Ст	$@V_{R} = 5V, T_{C} = 25^{\circ}C, f_{SIG} = 1MHz$	490	760	pF

* Pulse width < 300 µs, duty cycle < 2%</p>

• China - Germany - Korea - Singapore - United States •

http://www.smc-diodes.com - sales@ smc-diodes.com •



MBR60150CT

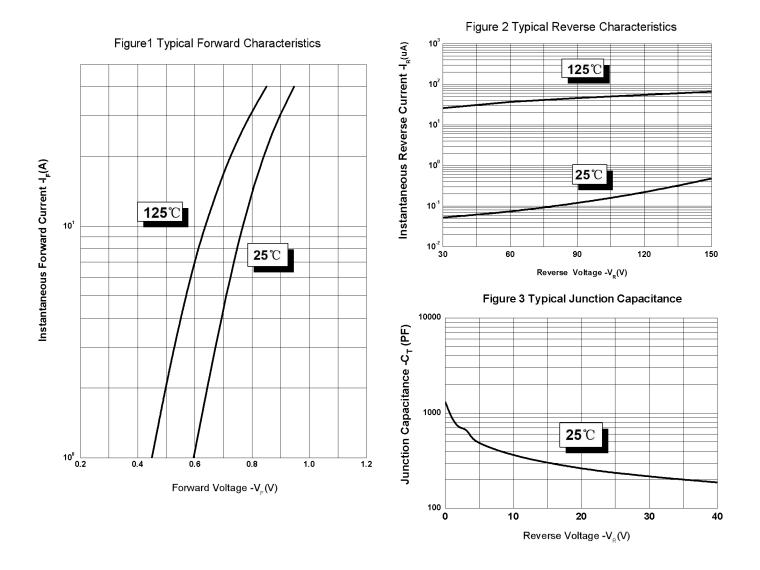
Technical Data Data Sheet N0778, Rev. A

RoHS 🔗

Thermal-Mechanical Specifications:

Characteristics	Symbol	Condition	Specification	Units	
Junction Temperature	TJ	-	-55 to +175	°C	
Storage Temperature	T _{stg}	-	-55 to +175	°C	
Typical Thermal Resistance Junction to	Demo	DC operation	1.0(per leg)	°C/W	
Case	R _{th(j-c)}		0.7(per device)		
Approximate Weight	wt	-	2	g	
Case Style	TO-220AB				

Ratings and Characteristics Curves



China - Germany - Korea - Singapore - United States http://www.smc-diodes.com - sales@ smc-diodes.com -




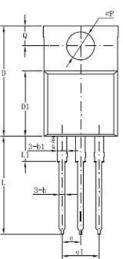
MBR60150CT

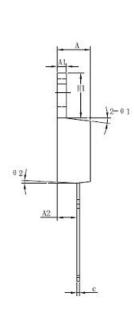
RoHS P

Technical Data Data Sheet N0778, Rev. A

Mechanical Dimensions TO-220AB

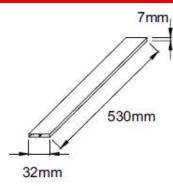




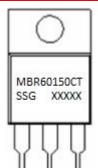


Symbol	Dimensions in millimeters			
	Min	Typical	Max	
A	3.56	-	4.83	
A1	0.51	-	1.4	
A2	2.03	-	2.92	
b	0.38	-	1.02	
b1	1.14	-	1.78	
С	0.31	-	0.61	
D	14.22	-	16.51	
D1	8.38	-	9.42	
E	9.65	-	10.67	
e	-	2.54	-	
e1	-	5.08	-	
H1	5.84	-	6.86	
L	12.7	-	14.73	
L1	-	-	6.35	
ΦΡ	-	3.56	-	
Q	2.54	-	3.43	

Tube Specification



Marking Diagram



Where XXXXX is YYWWL

- MBR = Device Type 60
 - = Forward Current (60A)
 - = Reverse Voltage(150V) = Configuration
 - = SSG

150

СТ

YΥ

L

ww

SSG

- = Year
- = Week
- = Lot Number

Cautions: Molding resin Epoxy resin UL:94V-0

Ordering Information

Device	Package	Shipping	
MBR60150CT	TO-220AB (Pb-Free)	50 pcs/ tube	

• http://www.smc-diodes.com - sales@ smc-diodes.com •



Technical Data Data Sheet N0778, Rev. A

MBR60150CT



DISCLAIMER:

1- The information given herein, including the specifications and dimensions, is subject to change without prior notice to improve product characteristics. Before ordering, purchasers are advised to contact the SMC Diode Solutions sales department for the latest version of the datasheet(s).

2- In cases where extremely high reliability is required (such as use in nuclear power control, aerospace and aviation, traffic equipment, medical equipment, and safety equipment), safety should be ensured by using semiconductor devices that feature assured safety or by means of users' fail-safe precautions or other arrangement.

3- In no event shall SMC Diode Solutions be liable for any damages that may result from an accident or any other cause during operation of the user's units according to the datasheet(s). SMC Diode Solution assumes no responsibility for any intellectual property claims or any other problems that may result from applications of information, products or circuits described in the datasheets.
4- In no event shall SMC Diode Solutions be liable for any failure in a semiconductor device or any secondary damage resulting from use at a value exceeding the absolute maximum rating.

5- No license is granted by the datasheet(s) under any patents or other rights of any third party or SMC Diode Solutions.

6- The datasheet(s) may not be reproduced or duplicated, in any form, in whole or part, without the expressed written permission of SMC Diode Solutions.

7- The products (technologies) described in the datasheet(s) are not to be provided to any party whose purpose in their application will hinder maintenance of international peace and safety nor are they to be applied to that purpose by their direct purchasers or any third party. When exporting these products (technologies), the necessary procedures are to be taken in accordance with related laws and regulations..

http://www.smc-diodes.com - sales@ smc-diodes.com -